## **ZHEJIANG** CFMOTO POWER CO.,LTD

No. 116, Wuzhou Road, Yuhang Economic Development Zone Hangzhou 311100, Zhejiang Province.

info@cfmoto.com

media@cfmoto.com

www.cfmoto.com/global

CFMOTO\_Official

cfmotoofficial

You CFMOTO





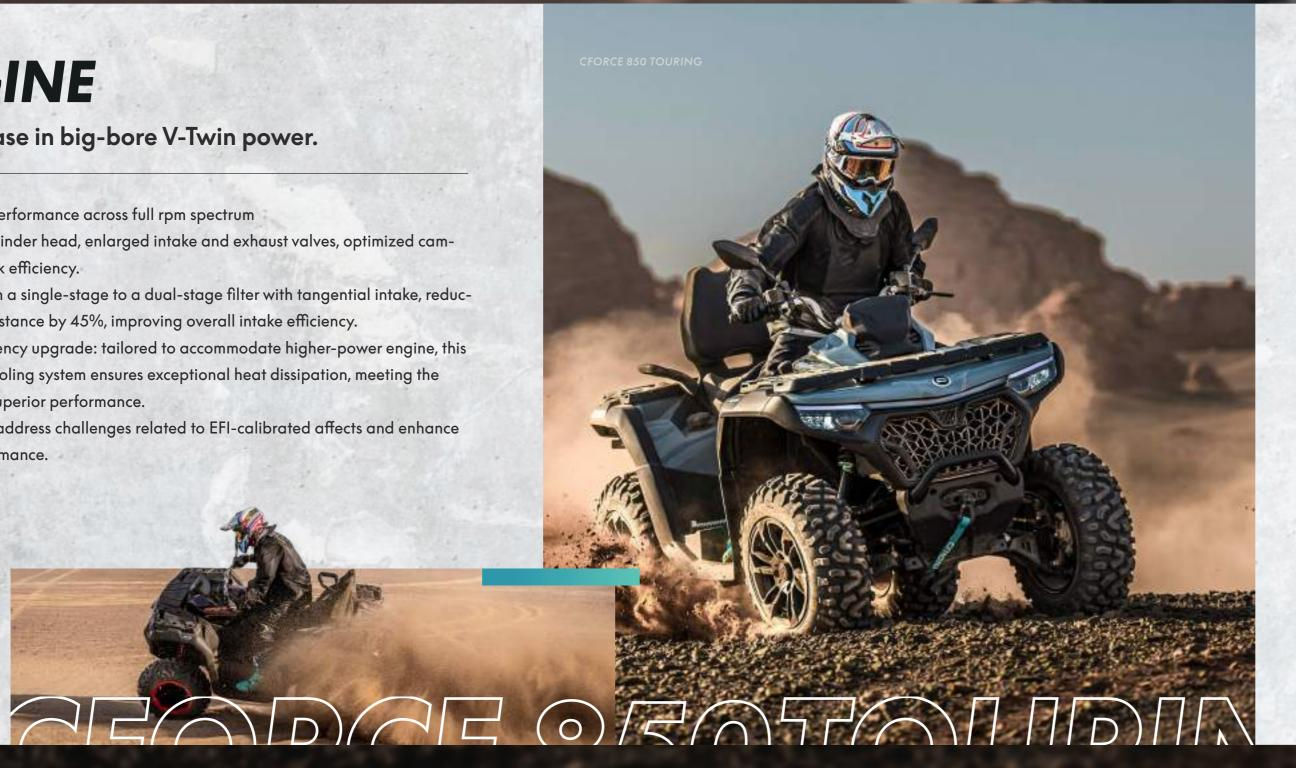
CFORCE 1000 TOURING 90hp/85Nm CFORCE 850 TOURING 75hp/70Nm



# **ENGINE**

16% increase in big-bore V-Twin power.

- Heightened performance across full rpm spectrum
- Reinforced cylinder head, enlarged intake and exhaust valves, optimized camshafts for peak efficiency.
- Changed from a single-stage to a dual-stage filter with tangential intake, reducing intake resistance by 45%, improving overall intake efficiency.
- Cooling efficiency upgrade: tailored to accommodate higher-power engine, this upgrade in cooling system ensures exceptional heat dissipation, meeting the demands of superior performance.
- Burst Sensor: address challenges related to EFI-calibrated affects and enhance engine performance.





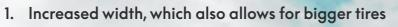


# CVTTRANSMISSION

Smooth, efficient and longer belt life.

- Primary & Secondary Clutch Enhancement: High-silicon material adopted for heightened durability. Vacuum and high-pressure cast make improved clutch surface harder and wear resistant.
- Extended Center Distance: Increased from 225mm to 260mm for enhanced perfor-
- Structural Evolution: Shifted from centrifugal slider to rocker slider design.
- Temperature Sensor: Smart Over-Temperature Reminder: New sensor for intelligent alerts, easily detectable in the gauge.
- Air Intake Optimized.





2. Hexagon grille complemented by enhanced LED headlight

3. Progressive CFORCE DNA





# TECH CFORCE 850 TOURING & 1000 TOURING

—70% components have undergone significant upgrades and optimizations.



# CHASSIS

- Suspension Enhancement: 35% increase in suspension travel, coupled with a 17% tighter turning radius, for a smoother and agile riding experience.
- Optimal Approach Angles: Unbeatable at 90 degrees\* for approach.
- More Capable Damping: retuned piggyback shock or oil spring damping for a smooth and comfortable ride across diverse terrains.
- Tire Flexibility: Break free from tire space limitations with the capability to mount 26-inch, 27-inch tires and even bigger ones.
- New front sway bar for enhanced stability.





## **ELECTRONIC THROTTLE**

—Utilization of the torque-based throttle control technology, that brings linear power response.

### Multiple Power Modes

Sport Mode: Aggressive throttle response. 100% unlocking of

vehicle power.

Vork Mode: Linear throttle response. Balanced and easy to

control. Suitable for most scenarios.

Normal Mode: Smooth power output curve. Facilitates easy

completion of daily work. response.

### • Triple Modes Power Steering (EPS)

Min: Corresponds to Sport mode, delivering a responsive and

dynamic driving experience.

Mid: Corresponds to Normal mode, ensuring a balanced and

versatile response.

Max: Corresponds to Work mode, providing optimal power

output for efficient task completion.

• Electronic Descent Assist Control (DAC)







# ENHANCE YOUR RIDE EXPERIENCE

Ride and work with confidence knowing you have the top specifications and technology.





- 1. High-intensity LED lights (max output 43000cd)
- 2. 7-inch TFT gauge / 8-inch MMI touchscreen with Apple CarPlay connectivity
- 3. Gear shift to the right side
- 4. Legs spacing narrowed by 11mm
- 5. CF-connect front and rear racks
- 6. 3500lb electric winch
- Multiple electricity portals
- 8 3.8L glove box
- 9. Premium comfort passenger seat
- 10. Dual-Muffler Exhaust



# **VARIATION**

CFORCE 850 TOURING CFORCE 1000 TOURING



CFORCE 850 TOURING



CFORCE 850 **TOURING - premium** 



CFORCE 1000 TOURING



CFORCE 1000 **TOURING - premium** 

Shock absorber

Wheels

Tires

Gauge

Oil-shock-absorbers

14-inch alloy rims

26-inch tires

7-inch TFT

+ Piggyback gas-shock-absorbers

+ 14-inch Beadlock alloy rims

+ 27-inch tires

+ 8-inch MMI touchscreen gauge or 7-inch TFT

Piggyback gas-shock-absorbers

14-inch alloy rims

27-inch tires

7-inch TFT

+ Piggyback gas-shock-absorbers

+ 14-inch Beadlock alloy rims

+ 27-inch tires

+ 8-inch MMI touchscreen gauge or 7-inch TFT

COLORS

Tundra Grey, Lava Orange, TT Camo







Tundra Grey with red rims and shock absorber spring

Tundra Grey, Lava Orange, TT Camo










Zircon Black with orange rims and shock absorber spring



CFORCE
<b>850 TOURING</b>

### CFORCE 1000 TOURING

	Engine Type	V-Twin, liquid cooled, 4-stroke, SOHC, 8-valve	V-Twin, liquid cooled,4-stroke, SOHC, 8-valve
	Displacement	800cc	963cc
ENGINE	Fuel System	Bosch EFI	Bosch EFI Sport/Normal/Work
	Power Modes	Sport/Normal/Work	
	Maximum Power	75hp@7500rpm	90hp@7500rpm
	Maximum Torque	70Nm@5500	85Nm@5500
	Transmission	CVT, P-R-N-H-L	CVT, P-R-N-H-L
DRIVETRAIN	4WD	2WD/4WD/4WD Lock (front differential)	2WD/4WD/4WD Lock (front differential)
	Downhill Assist Control	Equipped	Equipped
	Steering	Triple-Mode EPS	Triple-Mode EPS
	Front Suspension	High clearance A-arm	High clearance A-arm
SUSPENSION		independent, 230mm travel	independent, 230mm travel
	Rear Suspension	Trailing arm independent, 236mm travel	Trailing arm independent, 236mm travel
		Coil spring shock absorbers	Piggyback gas shock absorbers,
	Shocks	with oil dampening	compression/rebound adjustable
	Front / Rear Brakes	Four-wheel hydraulic disc	Four-wheel hydraulic disc brakes,
BRAKES		brakes, single-piston caliper	single-piston caliper
TIDEC AND	Front Tyres	26X8.00-14	27X9.00-14
TIRES AND	Rear Tyres	26X10.00-14	27X11.00-14



### CFORCE 850 TOURING

### CFORCE 1000 TOURING

	Wheelbase	1480mm	1480mm
	Ground Clearance	285mm	305mm
	Turning Diameter	6.7m	6.7m
	Curb Weight	465kg	472kg (not included beadlock)
DIMENSION	Overall Vehicle Size (LxWxH)	2445 x 1264 x 1450mm	2445 x 1282 x 1465mm
DIMENSION	Front/Rear Rack Carrying Capacity	45kg/90kg	45kg/90kg
100	Payload Capacity	300kg	300kg
660	Towing Capacity	820kg / 800kg EU	820kg / 800kg EU
	Fuel Capacity	26L	26L
	Seating Capacity	Two, independent passenger seat	Two, independent passenger seat
	6	with handgrips	with handgrips
	Cargo System	CF-Connect cargo system,	CF-Connect cargo system,
		with convertible racks	with convertible racks
	Lighting	Full LED lighting	Full LED lighting
FEATURES	Winch	3500lb electric winch	3500lb electric winch
asta 3	Instrumentation	7-inch TFT	7-inch TFT
Wis Ed	Other Standard Features	Dual-Exhaust-Muffler, handguards,	Dual-Exhaust-Muffler, handguards,
(C)		3.8L glove box, dual power sockets	3.8L glove box,dual power sockets
MARCH	- A MARINE TO	Tundra Grey, Lava Orange, TT Camo	Tundra Grey, Lava Orange, TT Camo
COLORS		Premium-spec color; Tundra Grey	Premium-spec color: Zircon Black
		(red rims & shock springs)	(orange rims & shock springs)
	A CONTRACTOR OF THE PARTY OF TH		THE RESERVE AND ADDRESS OF THE PARTY AND ADDRESS.

### Front Windshield

Accessory Code: 9AWV-805100-8000

- Made of impact-resistant 5mm thickness Acrylic
- Stable, quiet at low/speed riding condition
- UV and weather endurance with no yellowing
- Driver wind protection
- Excellent visibility
- Easy to install



### Front Bumper Assembly

Accessory Code: 9AWV-801100-8000

### Features:

- Steel Tube diameter 38mm & wall thickness 2mm
- Durable, E-coated with black powder coat
- Easy to install
- Provides front protection of vehicle
- Headlight protection
- Anti-corrosion coating with durable coat finish
- Compatible with winch system and plow system

\*\* LED lights and the mounting brackets need to be purchased separately.



### Rear Bumper Assembly

Accessory Code: 9AWV-801200-8000

- Steel Tube diameter 38mm & wall thickness 2mm
- Durable, E-coated with black powder coat
- Easy to install
- Provides rear protection of vehicle
- Taillight protection
- Anti-corrosion coating with durable coat finish
- Compatible with hitch system



Accessory Code: 9AWV-801300-8000

### Features:

- Steel Tube Diameter: φ22mm
- Durable, E-coated with black powder coat
- Perfectly fits on CFORCE 850 Touring / CFORCE 1000 Touring, Easy to install
- Helps keep cargo securely in place





### Passenger Gauntlet Assembly Accessory Code: 85214G-00001

### Features:

- Outer made of Canvas, Inside made of polyester fiber
- Keep passenger's hands warn in the cold weather
- With Velcro and snap-fit, easy to install and remove
- \*\* apply to CFORCE 625 Touring, CFORCE 850 TOURING and CFORCE 1000 TOURING.



### **HDPE Skid Plate Assembly**

Accessory Code: 9AWV-806100-8000

### Features:

- Made of high density polyethylene HDPE (thickness 8mm)
- Ultimate durability, High impact strength
- HDPE skid plate assembly can work with aluminum A-Arm protectors (9AWV-806300-8000) to provide a full protection to your vehicle bottom. (Aluminum A-Arm Protectors need to be purcahsed separately.)
- Offering great protection in rough terrain



### **Aluminum Skid Plate Assembly**

Accessory Code: 9AWV-806200-8000

### Features:

- Made of high strength aluminum (thickness 4mm)
- Ultimate durability, High impact strength
- Aluminum skid plate can work with aluminum A-Arm protectors (9AWV-806300-8000) to provide a full protection to your vehicle bottom. (Aluminum A-Arm Protectors need to be purchased spearately.)
- Offering great protection in rough terrain




### **Aluminum A-Arm Protectors**

Accessory Code: 9AWV-806300-8000

### Features:

- Made of high strength aluminum (thickness 4mm)
- Ultimate durability, High impact strength
- Aluminum A-Arm Protectors can work with HDPE skid plate (9AWV-806100-8000) or Aluminum skid plate(9AWV-806200-8000) to provide a full protection to your vehicle bottom. (skid plates need to be purchased separately).
- Offering great protection in rough terrain





### Front Basket Assembly

Accessory Code: 9DQV-802100-3000

- Perfectly fit on CFORCE 850 Touring & CFORCE 1000 Touring
- Large storage capacity can take 3 open face helmets
- Have 7 rope holes/handgrip holes on the basket
- Stylish look, Heavy duty plastic
- With CF Connect, Easy to install and remove, Tool-less
- Work with CFMOTO Tool Holder, can take more tools

\*\*need to order 4 CFConnect Base (9DQV-809100-3000) with the front basket for CFORCE 400 S / 400 Touring and CFORCE 500 S / 500 Touring and CFORCE 850 Touring / CFOCE 1000 Touring.



### Front Cargo Box Assembly Newlock latch

Accessory Code: 9DQV-806200-3001

- Large storage capacity (14 Gallons, 54 Liters)
- Stylish look, Heavy duty plastic.
- The lid can be lifted by spring support, no fall down.
- With CFConnect, Easy to install and un-install, Tool-less.

\*\*need to order 4 CFConnect Base (9DQV-809100-3000) with the front cargo box for CFORCE 400 S / 400 Touring and CFORCE 500 S / 500 Touring and CFORCE 850 Touring / CFORCE 1000 Touring.

### Features:



- With water seal on the lid and No mounting holes inside of the box, a perfect water tight seal.
- The box bottom has draining hole for easy cleaning the inside of the box.
- Perfectly fit on CFORCE 850 Touring & CFORCE 1000 Touring.

### Cargo Box Assembly Plastic latch

Accessory Code: 9DQV-806100-3001

### Cargo Box Assembly New Lock latch

Accessory Code: 9DQV-806100-3003

- Large storage capacity (26 Gallons, 100 Liters) can take 3 open face helmets
- Lockable lid, Stylish look, Heavy duty plastic
- With CF Connect, Easy to install and un-install, Tool-less
- No mounting holes inside of the cargo box, a perfect Water tight seal
- With draining hole, easy to clean the inside of cargo box.







order hooks as your need.



\*\*the reserved mounting holes on box cover can be used to installed hooks for attaching ropes to tie down bags or some items on box cover.

\*\*The code of the hook illustrated in the following pictures is 5BWV-230530-5000, not included the washer and M6 Bolt. Please





Accessory Code: 9CQV-806800-3000

- 46L (12 U.S. gallon) cooler box.
- With CFConnect clamps, cooler box can be easily installed and un-installed.
- Rotomolded construction provides extreme rigidity and durability.
- Good seal and premium-quality foam insulation can ensure optimal ice retention.
- One removable compartment protects food.
- Use 2 robust rubber latches ensure the cover tightly closed.
- One drain plug can drain liquid from the cooler box easily.

\*\*This cooler box can be installed on CFORCE 520 / 520 L and CFORCE 850 Touring & CFORCE 1000 Touring.

\*\*This cooler box can be installed on UFORCE 600 which equipped front rack. But Consumer's front sight will be affected by the box. So consumers can order the cooler box as their need.





### Canvas Storage Bag

Accessory Code: 9DS#-809200-6000

### Features:

- This canvas storage bag includes 5 individual storage spaces and 1 portable bag.
- The main storage bag can be divided into 3 pcs spaces by dividers.
- IPX4 waterproof
- Large capacity 99L

<sup>\*\*</sup>It could be used on CFMOTO with rear rack extender.





Subject to material object. Details in store.